CERIDIAN





LABOUR TURNOVER 2021

MAKEuk INSIGHT:

This years' Labour Turnover reveals some of the highest churn rates we have seen in the manufacturing sector since undertaking this work. This is unsurprising given the level of redundancies we have seen in the manufacturing sector since the start of the pandemic. When excluding redundancies, we have a churn rate that is lower than in previous years, with employees less likely to be wanting to move from their current jobs in a bid to retain stability and certainty. With higher turnover levels, many manufacturers are taking this opportunity to review their recruitment processes to ensure they attract the right candidates for longer retention.

To cement employee engagement and therefore employee retention, it is also worth manufacturing employers undertaking a longer-term skills gap analysis to map out succession planning and build employee growth and development opportunities. Due to changing markets or different working arrangements following COVID-19, succession plans within manufacturing businesses ideally need to change, yet many businesses forget to review their future requirements and just replace 'like for like'. This will not only support employee retention, but may also reduce unnecessary costs of recruitment, which can then be put back into the business to focus on employee development, which will ultimately benefit the business.

Make UK offers tailored support with recruitment, employee engagement, succession planning and setting out longer term organisational strategies. Make UK also offers support with psychometric testing and training line managers on effective recruitment and selection to ensure that these opportunities are maximised.



CERIDIAN INSIGHT:

The global pandemic brought unprecedented challenges for the manufacturing sector - lockdown, furlough, remote and new ways of working, supply chain issues and much more. Top it all off with the Brexit transition and it has been the most volatile year in living memory.

As we emerge as an industry into the new reality, the ability to attract, retain and reskill your workers will put your organisation on the path to optimal success. Before COVID-19, manufacturers were already investing billions annually on digital transformation. Now you need a people management platform to transform your workforce, ready for the future.

In 2020 our Human Capital Management (HCM) technology, Dayforce, was named a Leader in the Gartner Magic Quadrant for Cloud HCM Suites for 1,000 Employee Enterprises.

With award-winning, intuitive solutions that manage the whole people management process including; talent acquisition, onboarding, compensation and benefits, learning, workforce management and payroll, we engineer innovative technology that organisations around the world use to manage compliance, make better decisions, build great teams, and drive engagement with their employees.



Find out more. Visit www.ceridian.com/uk

METHODOLOGY

This is based on a survey undertaken between 1 February 2021 and 20 February 2021 with 169 manufacturers responding. Labour Turnover: all leavers are included in our calculations, including voluntary resignations, redundancies, retirement, and dismissals.

> Total number of leavers The calculation: Turnover = Average number employed

Turnover excluding redundancies: all leavers are included in our calculations apart from redundancies;

therefore, this measure includes voluntary resignations, retirement, and dismissals.

The calculation: Turnover excl redundancies =

Total number of leavers - redundancies

DN 20208



OVERALL LABOUR TURNOVER

17.6%



MOTOR VEHICLES

HAD THE HIGHEST

CHURN RATE AT

30.3%



EXCLUDING REDUNDANCIES,

THE CHURN FOR ALL EMPLOYEES WAS

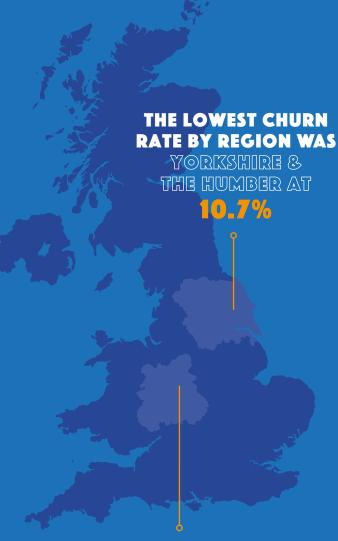
8 1%



BASIC METALS

HAD THE LOWEST CHURN RATE AT

7.3%



THE WEST MIDLANDS

HAD THE HIGHEST TURNOVER RATE AT 23.8%

MARUFACTURING LABOUR TURNOYER

BY EMPLOYEE TYPE:



2016

All employees 12.3% Manual 10.7% Non-manual 11.8%



2018

All employees 14.4% Manual 13.7% Non-manual 12.2%



2020

All employees 17.6% Manual 16.6% Non-manual 13.8%

MARUFACTURING LABOUR TURNOVER

BY EMPLOYEE TYPE (EXCLUDING REDUNDANCIES)

All employees 8.1%
Manual 8.6%
Non-manual 7.2%

All employees 13.7%
Manual 13.2%
Non-manual 11.9%







MANUFACTURING LABOUR TURNOVER

BY SIZE OF COMPANY (BY EMPLOYEE NUMBER)



All employees 19.9%

Manual 11.9% Non-manual 19.9%

1-9 EMPLOYEES



All employees 17.7%

Manual 17.4% Non-manual 13.9%

10-249 EMPLOYEES



All employees 20.1%

Manual 15.6% Non-manual 12.8%


250-499 EMPLOYEES



All employees 14.7%

Manual 15% Non-manual 10.6%

500-999 EMPLOYEES



All employees 14.5%

Manual 18% Non-manual 14.3%

1000+ EMPLOYEES

MANUFACTURING LABOUR TURNOVER

BY SECTOR



BASIC METALS

All employees 7.3%

Manual 8.5%

Non-manual 5%



ELECTRONICS

All employees 10.6%

Manual 15%

Non-manual 11.5%



ELECTRICAL EQUIPMENT

All employees 14.3%

Manual 7.6%

Non-manual 12.5%



RUBBER & PLASTICS

All employees 14.3% Manual 12.5% Non-manual 17.2%



TEXTILES

All employees 14.4%

Manual 16.3%

Non-manual 12.8%



OTHER MANUFACTURING

All employees 14.7%

Manual 14.2%

Non-manual 13.2%



CHEMICALS

All employees 16.5% Manual 15.2% Non-manual 27.8%



OTHER TRANSPORT

All employees 19.4%

Manual 8.2%

Non-manual 6.6%



MECHANICAL EQUIPMENT

All employees 20.6%

Manual 17%

Non-manual 11.3%



METAL PRODUCTS

All employees 23.2% Manual 26.1% Non-manual 15.9%



FOOD AND DRINK

All employees 25.5% Manual 22.6% Non-manual 17.8%

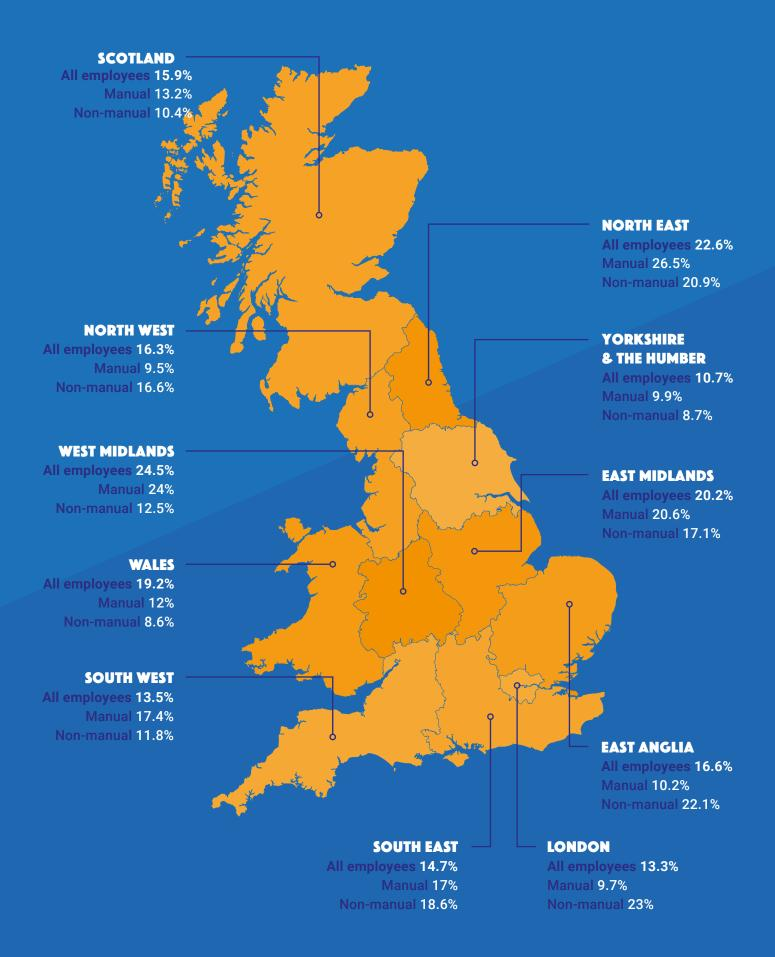


MOTOR VEHICLES

All employees 30.3% Manual 26.8% Non-manual 31%

MARUFACTURING LABOUR TURNOVER

BY REGION





Make UK is a powerful voice at local, national and international level for all companies from small to large in the manufacturing and engineering sector.

We create the most supportive environment for UK manufacturing growth and success, and we represent the issues that are most important to our members, working hard to ensure UK manufacturing remains in the government and media spotlight.

Our services help manufacturers increase efficiency, productivity, and capability across areas such as HR & legal support; health, safety & sustainability; compliance; and training & skills.

Our HR experts are on hand to support you through the entire employment cycle, from challenges around recruitment, retention and employee engagement to broader strategic issues involving your workforce.

MakeUK.org

To find out how we can support you, speak to one of our HR consultants by calling 0808 168 5874 or email HRenquiries@MakeUK.org

Twitter @MakeUKCampaigns

in linkedin.com/company/makeuk

#BackingManufacturing #FutureMakers

CERIDIAN

At Ceridian, we create innovative technology that manufacturers around the world use to attract, develop, manage, and pay their people. Our award-winning Dayforce solution helps our customers manage compliance, make better decisions, build great teams, and drive engagement with their employees. Ceridian has solutions for manufacturers of all sizes.

Ceridian. Makes Work Life Better™

www.ceridian.com/uk

twitter.com/Ceridian

in linkedin.com/company/ceridian

instagram.com/ceridian

facebook.com/Ceridian











